

#### **Features**

- Low Forward Voltage Drop
- High Frequency Properties And Switching Speed
- High Current Capability
- Halogen Free Available Upon Request By Adding Suffix "-HF"
- Guard Ring For Over-Voltage Protection
- Lead Free Finish/RoHS Compliant(Note 1) ("P" Suffix Designates Compliant. See Ordering Information)
- Epoxy Meets UL 94 V-0 Flammability Rating

# **Maximum Ratings**

- Operating Junction Temperature Range: -65°C to +150°C
- Storage Temperature Range: -65°C to +150°C
- Maximum Thermal Resistance: 4.5°C/W Junction to Case

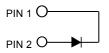
MCC Part Number	Device Marking	Maximum Recurrent Peak Reverse Voltage	Maximum	Maximum DC Blocking Voltage	
MBR545F	MBR545F	45V	31.5V	45V	

# Electrical Characteristics @ 25°C Unless Otherwise Specified

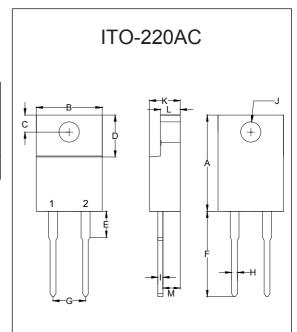
Average Forward Current	I <sub>F(AV)</sub>	5A	T <sub>C</sub> =120°C
Peak Forward Surge Current	I <sub>FSM</sub>	80A	8.3ms,Half Sine
Maximum Instantaneous Forward Voltage	V <sub>F</sub>	0.55V 0.49V	I <sub>F</sub> =5A ; T <sub>J</sub> =25°C I <sub>F</sub> =5A ; T <sub>J</sub> =125°C
Maximum DC Reverse Current at Rated DC Blocking Voltage	I <sub>R</sub>	0.1mA 20mA	T <sub>J</sub> =25°C; T <sub>J</sub> =125°C

Note :1. High Temperature Solder Exemption Applied, see EU Directive Annex 7a.

## **Internal Structure**



# 5 Amp Schottky Barrier Rectifier 45 Volts



DIMENSIONS						
DIM	INCHES		MM		NOTE	
DIIVI	MIN	MAX	MIN	MAX	NOTE	
Α	0.567	0.606	14.40	15.40		
В		0.406		10.30		
С	0.100	0.112	2.55	2.85		
D	0.248	0.272	6.30	6.90		
E		0.161		4.10		
F	0.500	0.543	12.70	13.80		
G	0.200		5.10			
Н		0.035		0.90		
ı		0.032		0.80		
J	0.102	0.134	2.60	3.40	Ф	
K		0.189		4.80		
L		0.123		3.10		
М	0.098	0.114	2.50	2.90		



# **Curve Characteristics**

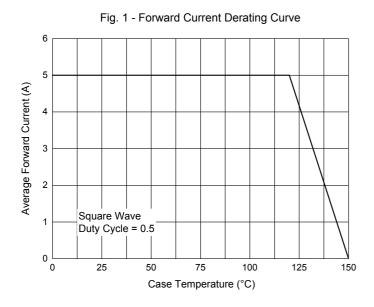
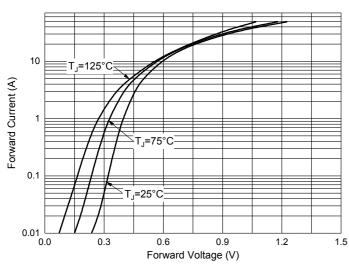


Fig. 3 - Typical Forward Characteristics



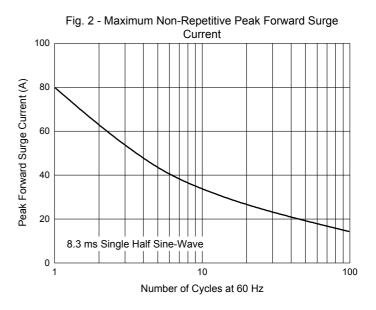
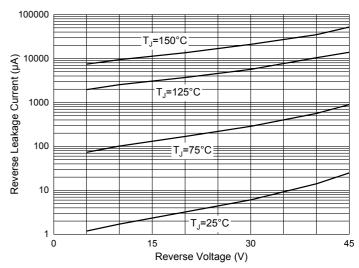


Fig. 4 - Typical Reverse Leakage Characteristics





# **Ordering Information**

Device	Packing	
Part Number-BP	Bulk:50pcs/Tube,1Kpcs/Box,5Kpcs/Carton	

Note: Adding "-HF" Suffix For Halogen Free, eg. Part Number-BP-HF

### \*\*\*IMPORTANT NOTICE\*\*\*

**Micro Commercial Components Corp.** reserves the right to make changes without further notice to any product herein to make corrections, modifications, enhancements, improvements, or other changes. **Micro Commercial Components Corp.** does not assume any liability arising out of the application or use of any product described herein; neither does it convey any license under its patent rights, nor the rights of others. The user of products in such applications shall assume all risks of such use and will agree to hold **Micro Commercial Components Corp.** and all the companies whose products are represented on our website, harmless against all damages. **Micro Commercial Components Corp.** products are sold subject to the general terms and conditions of commercial sale, as published at

https://www.mccsemi.com/Home/TermsAndConditions.

#### \*\*\*LIFE SUPPORT\*\*\*

MCC's products are not authorized for use as critical components in life support devices or systems without the express written approval of Micro Commercial Components Corporation.

### \*\*\*CUSTOMER AWARENESS\*\*\*

Counterfeiting of semiconductor parts is a growing problem in the industry. Micro Commercial Components (MCC) is taking strong measures to protect ourselves and our customers from the proliferation of counterfeit parts. MCC strongly encourages customers to purchase MCC parts either directly from MCC or from Authorized MCC Distributors who are listed by country on our web page cited below. Products customers buy either from MCC directly or from Authorized MCC Distributors are genuine parts, have full traceability, meet MCC's quality standards for handling and storage. MCC will not provide any warranty coverage or other assistance for parts bought from Unauthorized Sources. MCC is committed to combat this global problem and encourage our customers to do their part in stopping this practice by buying direct or from authorized distributors.