

E502650

Features

- Halogen Free Available Upon Request By Adding Suffix "-HF"
- Glass Passivated Chip Junction

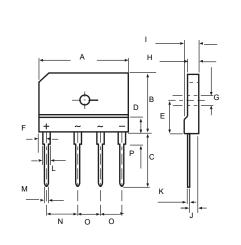
AI.

- High Surge Forward Current Capability
- Epoxy Meets UL 94 V-0 Flammability Rating
- Lead Free Finish/RoHS Compliant (Note 1)("P" Suffix Designates RoHS Compliant. See Ordering Information)

Maximum Ratings @ 25°C (Unless Otherwise Specified)

					Value				
Parameter	Symbol	GBJ 15005	GBJ 1501	GBJ 1502	GBJ 1504	GBJ 1506	GBJ 1508	GBJ 1510	Unit
Peak Repetitive Reverse Voltage	V_{RRM}								
Working Peak Reverse Voltage	V_{RWM}	50	100	200	400	600	800	1000	V
DC Blocking Voltage	V_{R}								
RMS Reverse Voltage	V _{RMS}	35	70	140	280	420	560	700	V
Average Rectified Forward Current @ T _C =110°C	I _{F(AV)}	15				А			
Non-Repetitive Peak Surge Current @ 8.3ms Half Sine Wave	I _{FSM}				240				Α
Non-Repetitive Peak Surge Current @ 1ms Square Wave	'FSM	480							~
I²t Rating for Fusing @1ms≤t≤8.3ms	l ² t	240			A²s				
Dielectric strength @Terminals to Case, AC 1 Minute	V_{dis}	2.5				κv			

15 Amp Bridge Rectifier 50 to 1000 Volts



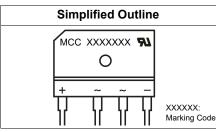
GBJ

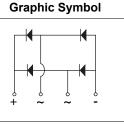
	INCHES		IENSIO M	M	NOTE
DIM	MIN	MAX	MIN	MAX	NOTE
А	1.170	1.190	29.70	30.30	
В	0.780	0.800	19.70	20.30	
С	0.670	0.710	17.00	18.00	
D	0.190	0.190	4.70	4.90	
Е	0.430	0.440	10.80	11.20	
F	0.090	0.110	2.30	2.70	
G	0.120	0.130	3.10	3.40	
Н	0.130	0.150	3.40	3.80	
Ι	0.170	0.190	4.40	4.80	
J	0.100	0.110	2.50	2.90	
Κ	0.020	0.030	0.60	0.80	
L	0.080	0.090	2.00	2.40	
Μ	0.040	0.040	0.90	1.10	
Ν	0.390	0.400	9.80	10.20	
0	0.290	0.300	7.30	7.70	
Р	0.150	0.170	3.80	4.20	

Marking Code

Part Number	Marking Code
GBJ15005	GBJ15005
GBJ1501	GBJ1501
GBJ1502	GBJ1502
GBJ1504	GBJ1504
GBJ1506	GBJ1506
GBJ1508	GBJ1508
GBJ1510	GBJ1510

Internal Structure





Note: 1. High Temperature Solder Exemption Applied, see EU Directive Annex 7a.



Thermal characteristics

Symbol	Parameter	Conditions	Min	Тур	Max	Unit
TJ	Operating Junction Temperature Range		-55		150	°C
T _{stg}	Storage Temperature Range		-55		150	°C
Rth _(J-C)	Thermal Resistance from Junction to Case	Note 1		1.5		°C/W
Rth _(J-A)	Thermal Resistance from Junction to Ambient	Without Heatsink		18		°C/W

Note:

1.Device mounted on 75mm x 45mm x 5.5mm Aluminum Plate Heatsink.

Mechanical Data

Recommended Mounting Torque: 5in·lbs(#6 Screw)

Electrical Characteristics @ 25°C Unless Otherwise Specified(Per Diode)

Parameter	Symbol	Test Conditions	Min	Тур	Max	Unit
Forward Voltage	V _F	I _F =7.5A;T _J =25°C			1.0	V
Reverse Current	I _R	at Rated V _R ;T _J =25°C at Rated V _R ;T _J =125°C			5 500	uA
Junction Capacitance	CJ	V _R =4V;f=1MHz;T _J =25°C		80		pF



Curve Characteristics

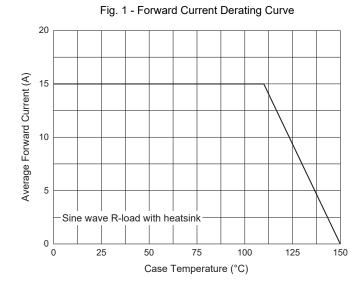


Fig. 3 - Typical Forward Characteristics

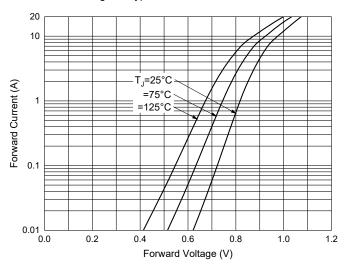
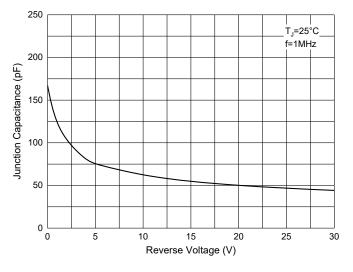


Fig. 5 - Typical Capacitance Characteristics



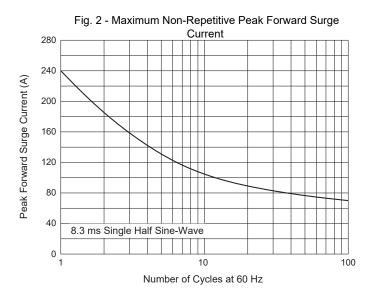
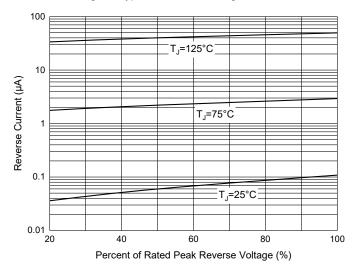


Fig. 4 - Typical Reverse Leakage Characteristics





Ordering Information

Device	Packing				
Part Number-BP	Bulk:15pcs/Tube,750pcs/Box,1500pcs/Carton				

Note : Adding "-HF" Suffix For Halogen Free, eg. Part Number-BP-HF

IMPORTANT NOTICE

Micro Commercial Components Corp. reserves the right to make changes without further notice to any product herein to make corrections, modifications, enhancements, improvements, or other changes. *Micro Commercial Components Corp*. does not assume any liability arising out of the application or use of any product described herein; neither does it convey any license under its patent rights, nor the rights of others. The user of products in such applications shall assume all risks of such use and will agree to hold *Micro Commercial Components Corp*. and all the companies whose products are represented on our website, harmless against all damages. *Micro Commercial Components Corp*. products are sold subject to the general terms and conditions of commercial sale, as published at

https://www.mccsemi.com/Home/TermsAndConditions.

LIFE SUPPORT

MCC's products are not authorized for use as critical components in life support devices or systems without the express written approval of Micro Commercial Components Corporation.

CUSTOMER AWARENESS

Counterfeiting of semiconductor parts is a growing problem in the industry. Micro Commercial Components (MCC) is taking strong measures to protect ourselves and our customers from the proliferation of counterfeit parts. MCC strongly encourages customers to purchase MCC parts either directly from MCC or from Authorized MCC Distributors who are listed by country on our web page cited below. Products customers buy either from MCC directly or from Authorized MCC Distributors are genuine parts, have full traceability, meet MCC's quality standards for handling and storage. **MCC will not provide any warranty coverage or other assistance for parts bought from Unauthorized Sources**. MCC is committed to combat this global problem and encourage our customers to do their part in stopping this practice by buying direct or from authorized distributors.