

Features

- Halogen Free Available Upon Request By Adding Suffix "-HF"
- Glass Passivated Chip Junction
- Moisture Sensitivity Level 1
- Surface Mount Package
- High Temperature Soldering Guaranteed:260°C/10 Second
- · Saves Space On Printed Circuit Board
- Epoxy Meets UL 94 V-0 Flammability Rating
- Lead Free Finish/RoHS Compliant (Note 1)("P" Suffix Designates RoHS Compliant. See Ordering Information)

Maximum Ratings @ 25°C (Unless Otherwise Specified)

	Symbol	Value						
Parameter		MBL 1S	MBL 2S	MBL 4S	MBL 6S	MBL 8S	MBL 10S	Unit
Peak Repetitive Reverse Voltage	V_{RRM}							
Working Peak Reverse Voltage	V_{RWM}	100	200	400	600	800	1000	V
DC Blocking Voltage	V_R							
RMS Reverse Voltage	V _{RMS}	70	140	280	420	560	700	V
Average Rectified Forward Current @ See Fig.1	I _{F(AV)}	0.5 ^(Note 2) 0.8 ^(Note 3)				Α		
Non-Repetitive Peak Surge Current @ 8.3ms Half Sine Wave	I _{FSM}	35				Α		
Non-Repetitive Peak Surge Current @ 1ms Square Wave	'FSM		60					^
Current Squared Time @1ms≤t≤8.3ms	l ² t	5.1			A ² s			

Marking Code

Part Number	Marking Code
MBL1S	BL1S
MBL2S	BL2S
MBL4S	BL4S
MBL6S	BL6S
MBL8S	BL8S
MBL10S	BL10S

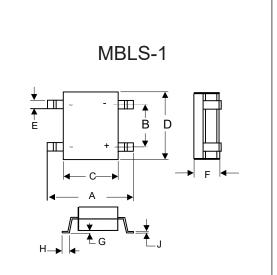
Internal Structure

Simplified Outline	Graphic Symbol		
- + MCC XXXX			

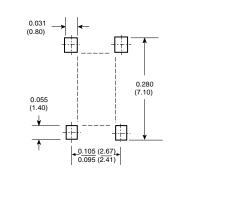
Note:

- 1. High temperature solder exemption applied, see EU directive annex 7a.
- 2.On glass epoxy P.C.B. mounted on 0.05 x 0.05"(1.3 x 1.3mm)pads
- 3.On aluminum substrate P.C.B. with an area of 0.8" x 0.8"(20 x 20mm) mounted on
- 0.05 x 0.05"(1.3x 1.3mm) solder pad

0.5 Amp Single Phase Bridge Rectifier 100 to 1000 Volts



DIMENSIONS						
DIM	INCHES		MM		NOTE	
DIIVI	MIN	MAX	MIN	MAX	NOTE	
Α	0.252	0.283	6.40	7.20		
В	0.087	0.102	2.20	2.60		
С	0.142	0.193	3.60	4.90		
D	0.177	0.200	4.55	5.10		
E	0.022	0.033	0.55	0.84		
F	0.045	0.063	1.15	1.60		
G	0.000	0.008	0.00	0.20		
Н	0.016	0.043	0.40	1.10		
J	0.004	0.016	0.10	0.35		





Thermal characteristics

Symbol	Parameter	Conditions	Min	Тур	Max	Unit
TJ	Operating Junction Temperature Range		-55		150	°C
T _{stg}	Storage Temperature Range		-55		150	°C
Rth _(J-L)	Thermal Resistance from Junction to Lead	Note 1		20		°C/W
Rth _(J-A)	Thermal Resistance from Junction to Ambient	Note 1		85		°C/W

Note:

Electrical Characteristics @ 25°C Unless Otherwise Specified(Per Diode)

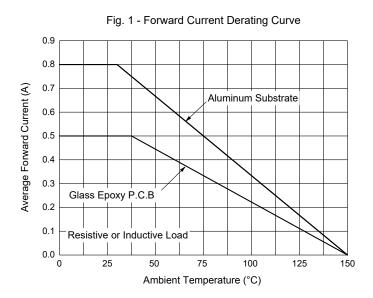
Parameter	Symbol	Test Conditions	Min	Тур	Max	Unit
Forward Voltage	V _F	I _F =0.4A;T _J =25°C			1.0	V
Reverse Current	I _R	at Rated $V_R;T_J=25^{\circ}C$ at Rated $V_R;T_J=125^{\circ}C$			5 100	μΑ
Junction Capacitance	СЈ	V _R =4V;f=1MHz;T _J =25°C		13		pF

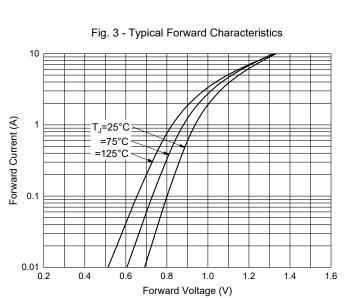
Rev.4-1-12072023 2/4 MCCSEMI.COM

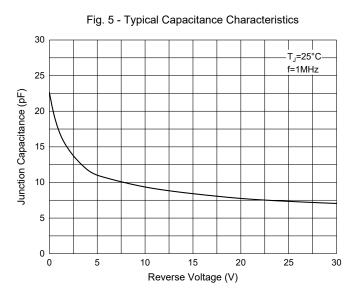
^{1.}On glass epoxy P.C.B. mounted on 0.05×0.05 "(1.3 x 1.3mm)pads.



Curve Characteristics







Current

35

W

30

20

Debno 20

15

8.3 ms Single Half Sine-Wave

0

1 10

Number of Cycles at 60 Hz

Fig. 2 - Maximum Non-Repetitive Peak Forward Surge

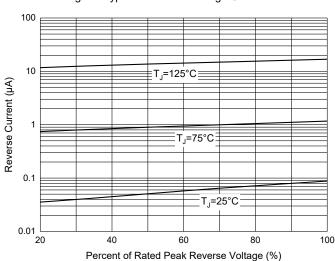


Fig. 4 - Typical Reverse Leakage Characteristics



Ordering Information

Device	Packing		
Part Number-TP	Tape&Reel4Kpcs/Reel		

Note: Adding "-HF" Suffix For Halogen Free, eg. Part Number-TP-HF

IMPORTANT NOTICE

Micro Commercial Components Corp. reserves the right to make changes without further notice to any product herein to make corrections, modifications, enhancements, improvements, or other changes. **Micro Commercial Components Corp**. does not assume any liability arising out of the application or use of any product described herein; neither does it convey any license under its patent rights, nor the rights of others. The user of products in such applications shall assume all risks of such use and will agree to hold **Micro Commercial Components Corp**, and all the companies whose products are represented on our website, harmless against all damages. **Micro Commercial Components Corp**, products are sold subject to the general terms and conditions of commercial sale, as published at

https://www.mccsemi.com/Home/TermsAndConditions.

LIFE SUPPORT

MCC's products are not authorized for use as critical components in life support devices or systems without the express written approval of Micro Commercial Components Corporation.

CUSTOMER AWARENESS

Counterfeiting of semiconductor parts is a growing problem in the industry. Micro Commercial Components (MCC) is taking strong measures to protect ourselves and our customers from the proliferation of counterfeit parts. MCC strongly encourages customers to purchase MCC parts either directly from MCC or from Authorized MCC Distributors who are listed by country on our web page cited below. Products customers buy either from MCC directly or from Authorized MCC Distributors are genuine parts, have full traceability, meet MCC's quality standards for handling and storage. MCC will not provide any warranty coverage or other assistance for parts bought from Unauthorized Sources. MCC is committed to combat this global problem and encourage our customers to do their part in stopping this practice by buying direct or from authorized distributors.

Rev.4-1-12072023 4/4 MCCSEMI.COM